

THE CHALLENGE OF RECOVERING UNDERPAID WAGES

EMPIRICAL INSIGHTS FROM: SOUTH-EAST MONASH LEGAL SERVICE INC.

• ELOISE COX, GENEVIEVE GRANT, KORINA LEONCIO & CATHERINE ZHOU

ACKNOWLEDGMENT OF COUNTRY

SMLS acknowledges the Bunurong People and the Wurundjeri People, the Traditional Owners of the land where we work, and First Peoples language groups and communities across Victoria and Australia. We pay our respects to Elders past and present.

We celebrate the people, traditions, culture and strength of Aboriginal and Torres Strait Islander peoples, and the fight for survival, justice and country that has taken place across Victoria and Australia.

We thank the Traditional Custodians for caring for Country for thousands of generations.

SMLS recognises the ongoing impact of colonisation, dispossession and racism experienced by Aboriginal peoples. As a Community Legal Centre, we acknowledge the violence of Australian law and its ongoing role in processes of colonisation. We recognise that sovereignty was never ceded, and that this always was and always will be Aboriginal land.

CONTENTS

KEY MESSAGES	05
Findings	06
Conclusions	09
PART ONE: BACKGROUND & APPROACH	10
1.1 Introduction	10
1.2 Underpayment & civil justice: Evidence review	11
1.3 Priya's journey	12
1.3.1 Employee or contractor	14
1.3.2 The pathways are complex & legal help is important	15
1.4 How do workers recover underpaid entitlements	16
1.4.1 Direct negotiation & letters of demand	16
1.4.2 Fair Work Ombudsman	17
1.4.3 Courts & Tribunals	18
1.4.4 Fair Entitlements Guarantee	19
1.5 Research design	19
1.5.1 Study setting	20
1.5.2 Using administrative data for civil justice in CLCs	20
1.5.3 Data collection & analysis	21
PART TWO: FINDINGS	23
2.1 Client profile	23
2.2 Service characteristics	26
2.3 Claim characteristics	27
2.3.1 Other employment-related legal problems	27
2.3.2 Claims & recovery	28
2.3.3 Case duration	29

PART THREE: DISCUSSION & IMPLICATIONS	30
3.1 Key insights	30
3.1.1 The profile of underpayment clients receiving legal assistance	30
3.1.2 The profile of clients' claim is complex & changed overtime	31
3.1.3 Few clients recovered underpaid wages	33
3.1.4 Administrative data can provide important insights	33
3.2 Employee or contractor	34
PART FOUR: CONCLUSION	36
REFERENCES	38

ACKNOWLEDGMENTS

The authors would like to acknowledge and thank the following who provided valuable guidance and input into this project:

 Ashleigh Newnham, Kristen Wallwork and all other staff who participated in project consultations at South-East Monash Legal Service Inc • Dr Hugh McDonald - Victoria Law Foundation • Nick Shearer and Ying Zheng - Fair Work Ombudsman • Jacqui Siebel - Justice Connect • Dr Jacqueline Weinberg, Catherine Zhou and Adam Reisner - Australian Centre for Justice Innovation, Faculty of Law, Monash University

Funding for this project was provided by a Knowledge Grant from the Victoria Law Foundation.

ACRONYMS

ACJI: Australian Centre for Justice Innovation

CLC: Community Legal Centre FWO: Fair Work Ombudsman

SMLS: South-East Monash Legal Service Inc





KEY MESSAGES

Wage underpayment is also a significant civil justice problem. Despite this, little is known about happens when underpaid workers seek legal assistance to recover their wages. Which workers are seeking assistance? What do their claims involve? And do workers recover what they are owed?

nderpayment of workers by employers is a major problem in the regulation of work in Australia that is believed to have increased markedly in recent years (Clibborn & cluding the extent to which clients are recovering Wright, 2018; Senate Economic References Committee, 2022). The considerable media, policy and law reform attention to the issue has focused on the characterisation of this practice as 'wage theft', and associated regulatory and criminal penalties against wrongdoing employers (Balmer et al, 2019).

Wage underpayment is also a significant civil justice problem. Despite this, little is known about happens when underpaid workers seek legal assistance to recover their wages. Which workers are seeking assistance? What do their claims involve? And do workers recover what they are owed? Answers to these questions could provide valuable empirical evidence about the practical realities of wage re- the Faculty of Law at Monash University. covery claims. This insight has strong potential for informing service design and delivery and procedural reform to support more accessible and effec- SMLS's administrative data. The report is completive civil justice in this area.

In 2020, South-East Monash Legal Service Inc. (SMLS) was awarded a Victoria Law Foundation Knowledge Grant to investigate the profile of wage underpayment clients and their claims and outcomes. The aims of the Employment Underpayment and Civil Justice Project were to:

• Investigate the characteristics of SMLS clients who had experienced unpaid wages:

- Identify the nature, range and duration of services provided to affected clients;
- Explore the outcomes legal action achieves (inmoney through the civil justice system);
- Reveal the realities and complexities of legal processes seeking recovery of wages; and
- Build and consolidate capacity in SMLS to undertake research using the service's administrative data resources.

The research used a combination of case file analysis and routinely-gathered service data from the CLASS system to investigate underpayment claims dealt with by SMLS where the first client contact was between 1 January 2019 and 31 December 2020. The research was conducted in collaboration with the Australian Centre for Justice Innovation in

This report presents findings from our analysis of mented by an accompanying briefing that presents learnings from the collaborative research process underpinning the project (Leoncio, Grant and Newn-

Part 1 of this report provides an overview of the background and approach of the research, including setting out the research design and approach. It also describes the complex legal processes by which workers who have experienced wage under-

payment might seek to recover their wages.

Part 2 presents the study findings, highlighting the profile of the clients, their claims, the services provided and outcomes achieved.

Part 3 provides a discussion of the findings and the limitations of the research, particularly by reference to the nature of the administrative data used in the analysis.

Part 4 concludes the report with a summary of the key takeaways from the research.

Below we summarise the key findings and conclusions from Parts 3 and 4 of this report.

Underpayment of workers by employers is a major problem in the regulation of work in Australia that is believed to have increased markedly in recent years (Clibborn & Wright, 2018; Senate Economic References Committee, 2022).

FINDINGS

What were the characteristics of clients seeking to recover unpaid wages?

- with employment underpayment claims (that is, and a further 11 per cent reported annual income their first contact was between 1 January 2019 of \$15,600 or less. In total, 62 per cent of the client and 31 December 2020). Slightly more clients in cohort had income below the 2020 full time annual the cohort had matters that started in 2019 (55 per minimum wage of \$39,000. cent) than 2020 (45 per cent).
- Underpayment clients had an average age of as their main language spoken at home (38 per 38 years at first contact with SMLS (range 15-72 cent), while 58 per cent were Australian citizens or years), with nearly two thirds aged 30 years or more. permanent residents. The clients were from 38 dif-
- Underpayment clients had very limited finan-
- In 2019-20, SMLS dealt with 209 new clients cial resources. Twenty-nine per cent had no income,
 - ferent countries of birth.

What were the service characteristics of underpayment matters?

- opened and closed during the period of our data collection (2019-20). A letter of demand seeking re- (OR 3.96, 95% CI 1.26-12.49, p=0.019). covery was sent on the client's behalf in 59 percent of closed matters, while SMLS prepared court documents in 17 percent of cases and was on the court record for a client in 14 per cent of closed matters.
- for file closure in 24 per cent of closed matters. The
- per cent) were provided with 'advice only' services. the client were four times greater where the client client was an Australian citizen or held PR status
- Additionally, the odds of file closure because contact was lost with the client were 78 per cent lower where a letter of demand was on file com-• Loss of contact with the client was the reason mand (OR 0.22, 95% CI 0.07-0.67, p=0.007).

What was the size of the claims made by employment underpayment clients, and did they recover unpaid wages?

- We were able to ascertain details of the amount (range 30 per cent to 100 per cent). of the claimed underpayment for 106 clients (51 per cent of the sample). The average amount of claimed underpayments was \$17,999 (median \$4,900), with more than half of clients alleging that the amount of the underpayment they sought to recover was \$5,000 or less.
- Seventeen clients recovered unpaid wages (21 Their average recovery was \$5,753 (median \$3,363, range \$103 to \$23,975), and on average clients who recovered unpaid wages received 72 per cent of the amount they had alleged they were underpaid p=0.049).

- The odds of a client making a claim that they had been underpaid by \$5,000 or more rather than less than \$5,000 were 3.4 times greater for clients with Australian citizenship or PR than those without Australian citizenship or PR (OR 3.37, 95%CI 1.48-7.69, p=0.004).
- wages were 3.3 times greater for clients whose main language was English than those whose main language was not English (OR 3.25, 95% CI 1.00-10.52,

What were the problem characteristics of the claims made by employment underpayment clients?

- per cent) reported experiencing one or more addiunfair dismissal (35 per cent), workplace bullying (11 per cent) and discrimination (7 per cent).
- ed problem were 4.2 times greater for clients with Australian citizenship or permanent residency (PR) 4.23, 95% CI 2.03-8.80), p <0.001).
- Additionally, the odds of a client reporting a and 7. Social security debts. dismissal-related problem were 2.5 times greater

• More than half of the underpayment clients (59 for clients whose main language was English than those whose main language was not English (OR

- Underpayment clients also referred to a diverse range of additional legal problems, including:
- The odds of a client reporting a dismissal-relat- Physical and sexual assaults and injuries in the workplace, and related personal injury compensation claims (workers' compensation and victims of and property damage; 5. Immigration; 6. Taxation;

Were there any differences in the profile of claims started in 2019 compared with those started in 2020?

- 2019 with those commenced in 2020:
- had experienced a dismissal-related problem were 2.4 times greater in 2020 than in 2019 (OR 2.4, 95% CI 1.12-5.17, p=0.03); and
- they had been underpaid by \$5,000 or more rather time. than less than \$5,000 were 3 times greater in cases commenced in 2020 than in 2019 (OR 3.0, 95% CI 1.34-6.60, p=0.007).
- economic conditions early in the COVID-19 pan- based on their commencement year.

• The profile of claims differed in two important demic, with dismissal claims attendant to wage unways when we compared the cases commenced in derpayment being more prominent, together with 1. The odds of a client reporting that they prevented some clients pursuing underpaid wages.

- 2. The odds of a client making a claim that claims being developed and brought forward over
- There was not a statistically significant difference in the duration of closed cases where they had been started in 2019 compared with 2020. Nor was • These findings may reflect the deteriorating there a difference in the proportion of cases closed

CONCLUSIONS

- Civil justice remains highly inaccessible for underpaid employees seeking to recover wages, even with expert assistance from a CLC.
- Our research indicates that workers who are able to access legal assistance are a cohort with high levels of cultural and linguistic diversity experiencing considerable financial disadvantage. They are typically seeking to recover small amounts, and face substantial challenges. They are also experiencing a range of additional legal problems. The civil justice system is falling far short of providing these workers with the justice they are entitled to.
- Given these findings, improving access to justice and the prospects of wage recovery likely requires far more than small-scale reform of civil procedure. More radical change, such as the establishment of a specialist wage recovery forum and better resourcing for legal assistance and representation are required (Berg & Farbenblum, 2020).
- · Where procedural improvements are implemented, it is crucial to evaluate whether they have

the desired effect on improving access to justice for underpaid workers. The 'fast track' model introduced in the Industrial List of the Magistrates' Court of Victoria in April 2022 is one such example.

- Linking CLASS data with information systematically extracted from case files records is a viable way to develop a profile of employment underpayment clients and their matters. This approach could be replicated to shed light on other types of legal problems, services and clients in CLC settings. It also has strong potential for helping inform systemic law reform and policy development to improve access to justice for those most in need.
- A range of aspects of CLC data practices and associated ethics infrastructure require improvement to maximise the benefits of research using administrative data (Leoncio, Grant & Newnham, 2022: McDonald et al. 2020).

PART ONE

BACKGROUND & APPROACH

1.1 INTRODUCTION

A valuable body of research has explored the many and complex reasons why underpaid workers often do not pursue a remedy. Many of these reasons are connected to the vulnerabilities of groups of workers who are more likely to experience underpayment, particularly migrant workers (including international students).

age underpayment is a profound civil justice problem in Australia. The civil justice system formally provides the legal tools for workers who are underpaid by their employers to recover what they are owed. In practice, there are significant barriers preventing this system from operating as intended and expected, to the detriment of underpaid workers and the broader community.

Evidence of these challenges typically comes from surveys and interviews with affected workers, documenting the reasons why many do not take legal action, or expert analysis of legal processes and their likely limitations. A valuable body of research has explored the many and complex reasons why underpaid workers often do not pursue a remedy. Many of these reasons are connected to the vulnerabilities of groups of workers who are more likely to experience underpayment, particularly migrant workers (including international students). In light of this evidence, reforms are often recommended to improve claims procedures and costs rules thought to negatively affect the ability of underpaid workers 2021).

There is little research evidence about what happens when underpaid workers pursue a remedy with the assistance of a community legal service. Better understanding of the profile, service use and

outcomes of this group is important for improving the delivery of legal services, informing reform recommendations and improving access to justice for underpaid workers.

The Employment Underpayment and Civil Justice Project sought to generate a profile of the civil justice problem of employment entitlement underpayment recovery through analysis of administrative data about clients, services and outcomes in these actions at SMLS. The purpose of this work was to develop a profile of the clients, services and outcomes in SMLS cases involving underpayment recovery. To achieve this, the project involved the following components:

- Investigating the characteristics of underpaid clients and non-payers;
- Identifying the nature, range and duration of services provided to relevant clients by SMLS:
- Exploring the outcomes legal action achieves (including whether and to what extent these clients were able to recover underpaid wages through the civil justice system); and
- Revealing the reality and complexity of the curto achieve wage recovery (see eg Chaudri & Boucher, rent legal processes for people seeking entitlement

This report presents findings from analysis of data on clients, services and outcomes in entitlement underpayment matters commenced at SMLS in the period 2019-20.

1.2 UNDERPAYMENT & CIVIL JUSTICE: EVIDENCE REVIEW

The 2022 report of the Senate Inquiry into the matter identified that 'in many industries, underpayment is deliberate and systematic, and often normalised, especially for migrant workers' (2022: 5). A 2020 report by PwC suggested that approximately 13 per cent of the workforce in Australia is affected by entitlement underpayment (PwC Australia, 2020).

tralia. In recent times, however, a series of investigations, reviews and inquiries have identified unlawful underpayment practices occurring on a large scale (Senate Economic References Committee, 2022). The 2022 report of the Senate Inquiry into the matter identified that '[i]n many industries, underpayment is deliberate and systematic, and often normalised, especially for migrant workers' (2022: 5). A 2020 report by PwC suggested that approximately 13 per cent of the workforce in Australia is affected by entitlement underpayment (PwC Australia, 2020). Women, migrant workers (including international students), young workers, First Nations people and workers in regional and remote areas are likely to face a heightened risk of entitlement underpayment (SERC, 2022).

Underpayment is particularly pernicious because it may go unnoticed by workers. Where workers recognise that they are underpaid, research indicates that the vast majority do not take steps to recover what they are owed, and those who do act may have little success. For example, 91 per cent of surveyed underpaid temporary migrant workers did not take steps to recover their wages, despite recognising that they were underpaid (Farbenblum & Berg, 2018). Two thirds of underpaid temporary migrant worker survey respondents who sought to recover wages recovered nothing, and fewer than 1 in 6 recovered the full amount owed (Farbenblum & Berg, 2018). This evidence of difficulties pursuing and achieving recovery is supported by a large body of key stakeholder submissions to recent inquiries.

To date, analysis and reform debates surrounding entitlement underpayment have mostly concen-

■here is a long history of unlawful underpay- trated on civil and criminal penalties against employment of employees' remuneration in Aus- ers. Workers' entitlement recovery claims have been a lesser focus. Recovery is a paramount concern for individual workers, however. In the absence of effective avenues for workers to pursue recovery, employers are also insulated from the proper operation of civil justice. For many workers, the barriers to acting to recover unpaid entitlements are significant, including a lack of legal capability; fear of reprisals; lack of evidence, such as pay slips; the cost of taking action; lack of access to legal services; and procedural barriers such as small claims thresholds and legal costs rules (SERC, 2022; Farbenblum & Berg,

> **WOMEN, MIGRANT WORKERS (INCLUDING** INTERNATIONAL STUDENTS), YOUNG WORKERS, FIRST NATIONS PEOPLE AND WORKERS IN REGIONAL AND REMOTE AREAS ARE LIKELY TO FACE A HEIGHTENED RISK OF ENTITLEMENT UNDERPAYMENT (SERC 2022).

Research exploring worker responses to underpayment has typically focused on limitations experienced by underpaid workers. More recently, however, Farbenblum & Berg (2018) drew on survey evidence to identify the cost-benefit analysis underpaid workers engage in when weighing the likely amount and low chance of a successful outcome in a recovery claim against the effort, resources and risks involved in taking legal action. This assessment reflects a range of structural obstacles to recovery, from legal complexity and assessing the underpayment, to the increased use of labour hire and gig-based work arrangements (Farbenblum & Berg, 2018). Even workers who obtain a court judgment in their favour often fail to recover funds, particularly if the responsible employer or entity has become

insolvent. Together this evidence suggests the civil justice system is performing well below expectations in underpayment recovery matters.

Where this civil justice dimension of underpayment is examined in reviews and inquiries, experts often recommend reforms to civil procedure to improve recovery. Among these proposals are changes to legal costs (including enhancing recovery and protective orders), reducing filing fees and the establishment of specialist low-cost and speedy case management approaches (Chaudhuri & Boucher, 2021). Fewer contributions engage with the challenges of successfully making underpayment recovery claims in the context of resource-constrained legal services, and the multiple legal problems workers are likely to experience alongside entitlement underpayment (Coumarelos et al. 2012), Exploring the client profile, services provided and outcomes achieved in the context of legal help for underpaid workers is another useful avenue for investigating these underexplored dimensions of underpayment recovery. In particular, this approach has good potential for helping us to better understand, design and invest in processes capable of delivering effective access to justice.

Exploring the client profile. services provided and outcomes achieved in the context of legal help for underpaid workers is a useful avenue for investigating these underexplored dimensions of underpayment recovery.

1.3 PRIYA'S JOURNEY

cover what they are owed. The pathways to recovery are complicated, unclear and challenging to navigate. This background provides important context for our research on the profile of underpayment clients and their claims.

but was not paid in full for her work, nor was she steps she might take. paid any superannuation. Priya presented to SMLS seeking assistance to recover her underpaid wages and superannuation from Sparkle Cleaners. Starting

n this part, we describe the mechanisms by in the blue box indicating Priya's initial contact with which an underpaid worker might seek to re- SMLS, Figure 1 shows the array of possible legal pathways she might take, depending first on the legal distinction between whether or not she is an employee (or in a sham contracting arrangement) or independent contractor.

As Figure 1 demonstrates, there are multiple av-To illustrate the challenge of recovering under- enues available to Priya, depending on such factors paid entitlements, we present the potential path- as the nature of her legal relationship with the emways for Priya, an anonymised and composite SMLS ployer, the solvency of the employer, the type and client with a typical entitlement underpayment mat- magnitude of the underpayment, and the degree ter. Priya worked as a cleaner for Sparkle Cleaners of any partial recovery Priya is able to achieve the

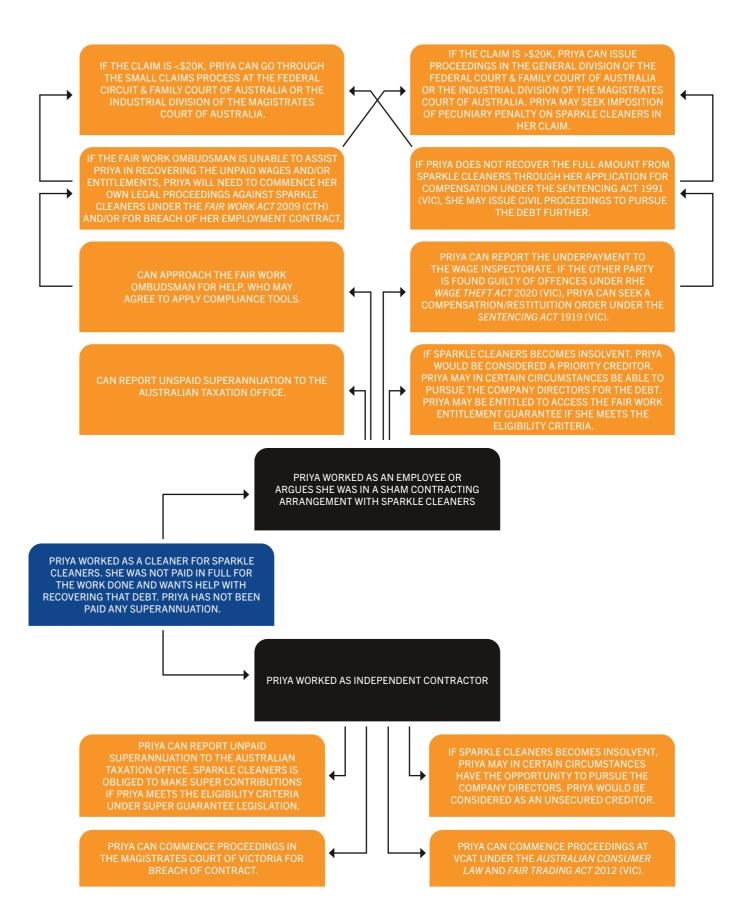


Figure 1: Map of formal legal mechanisms for recovery of underpaid entitlements

1.3.1 EMPLOYEE OR CONTRACTOR

The differential entitlements afforded to contractors incentivise some employers to misclassify workers to avoid their legal obligations (Greene 2019). This practice is referred to as sham contracting. In sham contracting situations, employees are unlawfully engaged as contractors (for example, the company requires workers to obtain ABNs despite it being inappropriate for the work).

ne of the first steps in determining the appropriate course of legal action for a worker like Priva with an entitlement underpayment matter is determining whether the worker is an employee or contractor. This is critical because avenues of recovery are far more limited for independent contractors as they are not protected by the Fair Work Act 2009 (Cth) ('Fair Work Act') work (Hemingway 2018). Concerns about regulatory protections for these workers have become more prominent with the increasing prevalence of platform and on-demand forms of work, which often involve non-employment arrangements (James. 2020). Independent contractors do not have access to the FWO or the Fair Entitlements Guarantee. Contract law applies to the relationship between an independent contractor and a corporate defendant (Green, 2019), and underpayment matters have a classic debt recovery character: they may involve relatively small amounts of money, and the time, expense and effort associated with pursuing the underpayment (including enforcement) can quickly outweigh the debt.

Recent High Court decisions have changed the way the employee versus contractor determination is understood. These decisions have confirmed that where a comprehensive written contract exists (which is not subject to variations or disputes), that contract will determine the nature of the relationship (ie as one of employment or involving independent contracting) (CFMEU & Anor v Personnel Contracting Pty Ltd [2022] HCA 1 and ZG Operations Australia Pty Ltd & Anor v Jamsek & Ors [2022] HCA 2). This approach supersedes the previous greater emphasis on a multi-factorial approach that looked at the totality of the relationship.

The differential entitlements afforded to contractors incentivise some employers to misclassify workers to avoid their legal obligations (Green, 2019). This practice is referred to as sham contracting. In sham contracting situations, employees are unlawfully engaged as contractors (for example, the company requires a worker to obtain an Australian Business Number despite it being inappropriate and fall outside of the workplace relations frame- for the work). This practice has been observed in settings including the road transport and distribution industry, the cleaning industry, the home and commercial maintenance industries and the construction industry (Hemingway, 2016). Where sham contracting can be established, a worker with an entitlement underpayment claim may be treated as

> In work settings of various kinds, workers with limited job opportunities are unlikely to feel confident or comfortable interrogating the terms of their employment due to a perceived risk to their relationship with the employer and ultimately their employment. In the experience of SMLS, these concerns are particularly likely to be relevant for workers whose main language is not English, temporary visa holders, migrant workers, workers with disability, older workers and workers who have experienced long-term unemployment.

1.3.2 THE PATHWAYS ARE COMPLEX & LEGAL HELP IS IMPORTANT

Further complexity arises where workers' underpayment matters are accompanied by additional legal problems (Coumarelos et al 2012). These may include unfair dismissal; workplace bullying, harassment or injury; discrimination; and 'general protections' claims under the Fair Work Act 2009 (Cth), for which civil remedies may be available.

ments may be a complicated one. Work Act, for which civil remedies tion and Compensation Act 2015 The nature of the legal claim to be may be available. Examples of (Vic). made and the pathways to pursue such steps available to Priva as an may not be clear in the absence of employee include the following: legal help. She may be required to engage with multiple agen- missal claim, she can make an Act, she may bring this claim to cies (for example, the Fair

Work Ombudsman, the and consider whether to commence proceedings in multiple forums (the Federal Circuit and Family Court of Australia, the Magistrates' Court of Victoria, and the Victorian Civil and Administrative Tribunal). Should the organisation responsible for the underpayment become insolvent, further avenues may open up to her. Each of these steps – and determining which to pur-

sue – brings with it further delay application to the Fair Work Com- Rights Commission and then to owed.

include unfair dismissal; work-

Priva's journey to recoviury: discrimination: and 'general

Australian Taxation Office, PRIYA'S JOURNEY TO RECOVERY OF UNPAID EN- Court of Australia. the Wage Inspectorate) TITLEMENTS MAY BE A COMPLICATED ONE. THE NATURE OF THE LEGAL CLAIM TO BE MADE AND THE PATHWAYS TO PURSUE MAY NOT BE CLEAR IN THE ABSENCE OF LEGAL HELP. SHE MAY BE **REQUIRED TO ENGAGE WITH MULTIPLE AGENCIES** (FOR EXAMPLE, THE FAIR WORK OMBUDSMAN THE AUSTRALIAN TAXATION OFFICE, THE WAGE INSPECTORATE) AND CONSIDER WHETHER TO **COMMENCE PROCEEDINGS IN MULTIPLE FORUMS** (THE FEDERAL CIRCUIT AND FAMILY COURT OF AUSTRALIA, THE MAGISTRATES' COURT OF VIC-TORIA, AND THE VICTORIAN CIVIL AND ADMINIS-TRATIVE TRIBUNAL).

in recovering what Priya may be mission under the Fair Work Act.

- If Priya was also bullied in the workplace, she can seek a stop Further complexity arises bullying order from the Fair Work and where workers' underpayment Commission under the Fair Work matters are accompanied by Act or a complaint or claim to additional legal problems (Cou- WorkSafe under the Occupational marelos et al, 2012). These may Health and Safety Act 2004 (Vic).

- s Figure 1 demonstrates, place bullying, harassment or in-claim, she can make a worker's compensation claim pursuant to ery of unpaid entitle-protections' claims under the Fair the Workplace Injury Rehabilita-
 - If Priva also has a general protections claim against Spar-• If Priya also has an unfair dis- kle Cleaners under the Fair Work
 - the Fair Work Commission or the Federal Circuit and Family
 - If Priya has a sexual harassment claim, she may consider taking action including:
 - Applying to the Fair Work Commission for a stop sexual harassment order under the Fair Work Act;
 - Making a complaint to the Victorian Equal Opportunity and Human Rights Commission or the Victorian Civil and Administrative Tribunal under the Equal Opportunity Act 2010 (Vic) or a complaint to the Australian Human the Federal Circuit and Family Court of Australia under the Sex Discrimination Act 1984 (Cth);
 - Making a general protections claim for contravention of s 351 of the Fair Work Act to the Fair Work Commission or the Federal Circuit • If Priya has a workplace injury and Family Court of Australia.

¹ General protections arise under the Fair Work Act 2009 (Cth) and are intended to protect workers from a range of unlawful actions based on protected rights. The general protections are civil remedy provisions and contravening employer actions can give rise to employee claims and compensation and financial penalties that flow to the employee (Stewart et al, 2016, pp. 664-90).

- Cleaners, she may:
- man Rights Commission or the (Cth); or Victorian Civil and Administrative Tribunal under the *Equal Opportu*- application for contravention nity Act 2010 (Vic);
- tralian Human Rights Commis- Federal Circuit and Family Court sion and then to the Federal Cir- of Australia. cuit and Family Court of Australia

• If Priya alleges she has been under the Age Discrimination Act discriminated against by Sparkle 2004 (Cth), Disability Discrimination Act 1992 (Cth), Racial Dis-- Make a complaint to the Vic- crimination Act 1975 (Cth) and/or torian Equal Opportunity and Hu- the Sex Discrimination Act 1984

- Make a general protections of s 351 of the Fair Work Act to - Make a complaint to the Aus- the Fair Work Commission or the

1.4 HOW DO WORKERS RECOVER UNDERPAID ENTITLEMENTS?

To recover underpaid entitlements, workers may pursue such direct steps as:

- Letters of demand and negotiation with the employer:
- Approaching the Fair Work Ombudsman;
- Pursuing proceedings in relevant courts and tribunals (with associated appropriate dispute resolution and judgment debt enforcement mechanisms); and
- Pursuing fair entitlements guarantee claims.

Additionally, workers may indirectly recover underpayments where the employer is convicted or found guilty of an offence under sections 6, 7 or 8 of the Wage Theft Act 2020 (Vic) and a restitution order is made in the worker's favour under the Sentencing Act 1991 (Vic) (s 84(4A)-(4C)). In this section, we provide further detail on the main direct recovery mechanisms.

1.4.1 DIRECT NEGOTIATION AND LETTERS OF DEMAND

In rare cases, employers responsible for widespread underpayment have established remediation schemes to deal with large numbers of approaches by underpaid workers.

he first step that employees and contraction with the alleged underpayer. This is typically followed by formal correspondence if the employer refuses to engage. Community legal centres can as- or payslips (Hemingway, 2016). Employers also may sist clients to draft letters of demand to request that the underpayment is remedied (Hemingway 2016). Unions may also play a role in this kind of advocacy on behalf of workers where they are union members (Berg & Farbenblum, 2018).

Even at this relatively early stage of the process, tors are encouraged to pursue to recover workers may face significant barriers to recovery. underpaid entitlements is direct negotia- Workers may not be able to identify the name or ABN of the company involved, and may not have been provided with written contracts of employment not respond to correspondence and letters of demand (Hemingway, 2016).

> In rare cases, employers responsible for widespread underpayment have established remediation

schemes to deal with large numbers of approaches by underpaid workers. Following the revelation of rampant underpayment practices in 7-Eleven franchises, 7-Eleven engaged Deloitte Australia to administer and investigate recovery claims, with a review mechanism through the Fair Work Obmudsman (Berg & Farbenblum, 2018). Such companylevel remedial mechanisms may facilitate a high rate of recovery for workers, but the practice is not widespread (Berg & Farbenblum, 2018) and voluntary in the absence of legal proceedings.

1.4.2 FAIR WORK OMBUDSMAN

The Fair Work Ombudsman has reported increasing success in recovering wages for underpaid workers, with its work extracting \$148m in 2020-21 for nearly 70,000 workers. The majority of this work was associated with self-reported non-compliance and back payment by large corporate entities.

budsman ('FWO'). The FWO may then provide advice or dispute resolution tools to assist parties to negotiate with employers, investigate, issue compliance notices or engage in litigation (FWO, 2022).

The FWO has reported increasing success in recovering wages for underpaid workers, with its

work extracting \$148m in 2020-21 for nearly 70,000 workers. The majority of this work was associated with self-reported non-compliance and back payment by large corporate entities The FWO's investigations in response to worker requests for assistance - which focus on 'more complex or significant

THE FWO MAY THEN **PROVIDE ADVICE OR DISPUTE RESOLUTION TOOLS TO ASSIST PARTIES** TO NEGOTIATE WITH **EMPLOYERS. INVESTIGATE. ISSUE COMPLIANCE NOTICES OR ENGAGE IN** LITIGATION (FWO, 2022).

matters', involving vulnerable workers, serious non-compliance or non-cooperation by employers - resulted in recovery of \$28.7m in underpayments (FWO, 2021). In some cases, the FWO may esca-

f direct negotiation does not succeed, an late the matter to litigation on behalf of employees. employee may approach the Fair Work Om- However, the FWO has a limited remit, and focuses its efforts on serious and systemic issues and those with a public interest dimension (FWO, 2022). Such cases are infrequent and reserved for the most serious contraventions. The FWO is therefore unlikely to provide intensive assistance to individuals with relatively small-scale claims, in the absence of other compelling factors (Berg & Farbenblum 2017).

1.4.3 COURTS AND TRIBUNALS

Court remains a highly inaccessible process for underpayment recovery actions (Bargon & Featherstone 2019). The procedural burdens associated with court prevent many workers from opting into judicial processes. In the aftermath of the 7-Eleven scandal, no 7-Eleven employees sought to recover their wages through courts (Berg & Farbenblum 2018).

ered by the Fair Work Act. The Fair Work Act intro- 1989 (Vic) s 100). duced a small claims jurisdiction into the Fair Work Division of the Federal Circuit and Family Court awards up to \$20,000 (Fair Work Act 2009 (Cth) s 548(2)(a)). The division is not bound to formal rules of evidence and procedures (s 548(3)). The

ENFORCEMENT OF JUDGMENTS IS A POORLY UNDERSTOOD AND **NEGLECTED AREA OF CIVIL** JUSTICE. WHERE A PERSON WHO 'WINS' IN COURT IS **UNABLE TO SECURE THE** IT CAN UNDERMINE **CONFIDENCE IN THE CIVIL JUSTICE SYSTEM.**

Fair Work Act also grants iurisdiction to a range of other courts, including the Magistrates' Court of Victoria. A specialist list in the Industrial empowered to deal with underpayment claims valued at up to \$20,000. This

'fast track' pathway, implemented in its current form on 11 April 2022, involves accelerated timelines for filing of responses to complaints and referral to pre-hearing conferences with a Judicial Registrar with industrial relations expertise (MCV, 2022; CSV, 2022).

Contractors may initially bring their dispute to VCAT under the jurisdiction granted by the Australian Consumer Law and Fair Trading Act 2012 (Vic) ('ACLFTA'). VCAT may determine a dispute arising between a purchaser and supplier of goods or services. If a supplier commences proceedings in court and the amount claimed is less than \$15,000, the court must dismiss the proceedings if the purchaser

orkers may also pursue claims through has applied to VCAT (ACLFTA ss 183, 189). Alterrelevant court and tribunal processes. natively, the Magistrates' Court has the jurisdiction Employees can access courts empow- to hear civil claims for debt (Magistrates' Court Act

Court is generally understood as providing a of Australia. The small claims jurisdiction covers highly inaccessible process for underpayment recovery actions (Bargon & Featherstone, 2019). The procedural burdens associated with litigation prevent many workers from opting into judicial processes. In the aftermath of the 7-Eleven scandal, no 7-Eleven employees sought to recover their wages through courts (Berg & Farbenblum, 2018). Only one participant among 4,322 migrant workers surveyed in the 2017 National Temporary Migrant Work Survey reported that they had gone to court (Farbenblum & Berg, 2018). Reforms implemented Division of the Mag- in the Magistrates' Court of Victoria in 2022 have COURT-ORDERED OUTCOME, istrates' Court is sought to improve access to justice for workers seeking to recover wages by facilitating early resolution and simplifying processes (CSV, 2022).

MEDIATION

Mediation is often a prerequisite to a matter proceeding through court and is attempted early in small claims litigation. Parties to a dispute may engage private mediation services or free mediation services. Small claims divisions of courts and tribunals generally encourage parties to attend mediation or other appropriate dispute resolution conferences in the pre-trial process.

ENFORCING JUDGMENTS OBTAINED IN CIVIL PROCEEDINGS

Even where a successful judgment is secured by an underpaid worker, they may not always recover the funds they are entitled to. This may occur, for

example, where a default judgment is entered and the litigation. In 2019-20, 17,387 (42 per cent) of finalised claims in the Victorian Magistrates' Court ment debtor does not comply with court or tribunal orders, workers may need to pursue independent recovery.

stood and neglected area of civil justice. Where a person who 'wins' in court is unable to secure the dence in the civil justice system. The minimal em- not be enforceable (Gilles, 2006). pirical evidence we have about judgment enforcement comes from the NSW Local Court: nearly two thirds of cases required one or more post-judgment steps (Law Reform Commission, 1987), and in more than half of cases the amount sought was \$5000 or less (Forell & Mirrlees-Black, 2016).

Significant difficulties can arise in the process the employer continues to refuse to acknowledge of post-judgment enforcement. Procedural barriers may further disincentivise claimants from advancing proceedings. Delays in actioning enforcement involved default orders (MCV, 2020). Where a judg- prevent many claims from progressing to full recovery and debtors may draw out proceedings by not attending hearings (Legal Affairs Committee, 2014). post-judgment enforcement proceedings to effect Post-judgment enforcement is also constrained by the assets of the employer. Some assets may be exempted from enforcement, and employers may Enforcement of judgments is a poorly under- have insufficient assets to meet judgment debts, or deregister to delay or avoid their obligations, making them 'judgment proof' (Gilles, 2006). In such court-ordered outcome, it can undermine confi- circumstances, meritorious claims may effectively

1.4.4 FAIR ENTITLEMENTS GUARANTEE

In limited, last-resort circumstances, the Fair Entitlements Guarantee (pursuant to the Fair Entitlements Guarantee Act 2012 (Cth)) may assist employees to recover unpaid wages and entitlements where the end of their employment was connected to the insolvency or bankruptcy of their employer.

1.5 RESEARCH DESIGN

The Employment Underpayment and Civil Justice Project explored cases where a worker alleges underpayment and acts by seeking advice from a CLC. We achieved this through analysis of data generated by SMLS in the course of providing legal assistance to clients with wage and entitlement underpayment claims. This part provides details on the setting for the research, the nature of the administrative data used and the process of data collection and analysis.

1.5.1 STUDY SETTING

As a CLC, SMLS applies eligibility criteria in determining whether clients are assisted beyond initial advice and the nature of ongoing assistance.

has a long history of providing free legal advice and assistance to community members ex- ing the client assistance to include assistance with periencing vulnerability and disadvantage. Its prac- litigation is also dependent on the client continuing tice spans a broad range of areas of law, including to meet eligibility criteria. Most of the ongoing work employment law. In 2019 and 2020, SMLS provided undertaken by the Centre is limited to pre-litigation legal assistance to over 12,700 clients. Of those cli- advice and negotiations or assistance with approents, more than 1600 (around 13 per cent) sought priate dispute resolution such as representation at assistance in relation to an employment law matter. mediation or conciliation.

As a CLC, SMLS applies eligibility criteria in determining whether clients are assisted beyond initial advice and the nature of ongoing assistance. In the context of underpayment claims, the eligibility criteria include a means test, indicators of disadvantage or vulnerability experienced by the client, the

MLS is a community legal service based in merits of the case, the extent to which the client the southeast region of Melbourne. SMLS matter may be more appropriately referred to the FWO for assistance, and Centre capacity. Extend-

1.5.2 USING ADMINISTRATIVE DATA FOR CIVIL JUSTICE RESEARCH IN CLCs

In this project, we linked two sources of administrative data to build a profile of the clients and cases in wage underpayment matters.

dministrative data is information collected and stored as part of the coordinate than for a tions of organisations, rather than for a (MaDonald et al. 2020; specific research purpose (McDonald et al, 2020; nan, 2018). There are many advantages and challenges associated with the use of this kind of data for research.

in wage underpayment matters. The first of these was the Community Legal Assistance Service System (CLASS), which is used to facilitate reporting about the performance of SMLS' service (McDonald et al, 2020; Bellerose & Mulherin, 2020). The sec-

ond was data we collected from case files through a and stored as part of the everyday func- review of key documents in digital client files.

In a separate report arising out of this project Woollard et al, 2014; Broadhurst et al, 2021; McLen- we explored the nature and varieties of administrative data generated by CLCs and how they might be used for research (Leoncio, Grant & Newnham, 2022). Drawing on our experiences in this project, we made a series of recommendations about how In this project, we linked two sources of adminis- data practices might be improved in order to bettrative data to build a profile of the clients and cases ter utilise this valuable resource (Leoncio, Grant & Newnham, 2022).

1.5.3 DATA COLLECTION AND ANALYSIS

The research team engaged in an iterative process of identifying variables of interest, developing a coding handbook, and collecting data by inputting it into a custom spreadsheet. The coding handbook contained agreed definitions of key variables, drawing on the staff consultations and research team expertise.

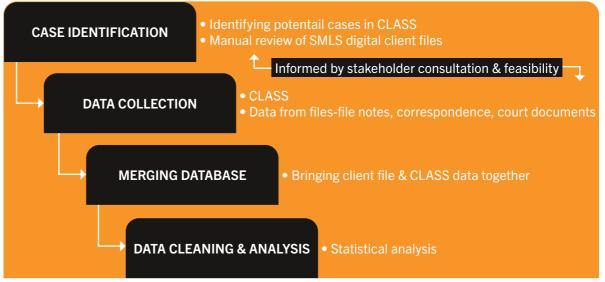


Figure 2: Overview of data collection & analysis

e engaged in a multi-stage process of identifying relevant cases, collecting data about those cases (CLASS and case files), cleaning and merging the two sets of data and analysing the merged dataset to generate findings. This process is summarised in Figure 2 and explained further below. We obtained human research ethics approval from Monash University for the research (project ID 31017; see further Leoncio, Grant and Newnham 2022)).

We began by identifying relevant client matters and testing the available data. To assist with these tasks, we consulted SMLS staff about their datarelated practices and understanding. Early in the project, we conducted a group consultation session with 14 SMLS lawyers and followed this up with oneon-one interviews with four lawyers who specialised in employment law. These consultations enabled

us to establish which data we should extract from CLASS and the most relevant parts of the client files for obtaining information relevant to our research.

The client population of interest for the research was those who first contacted SMLS regarding their underpayment matter between 1 January 2019 and 31 December 2020. Both 'advice only' matters (where assistance generally did not extend beyond the first appointment with the clients and assistance is limited to the provision of advice, information and referrals) and case work matters (where further assistance was provided beyond that first appointment) were included. Candidate cases for inclusion in the study were identified in CLASS. Two SMLS lawyer members of the research team with employment law expertise ('SMLS investigators') reviewed the digital client file for each candidate case to ensure that it involved an underpayment

claim and therefore met the inclusion criteria. The knowledge and understanding of these investiga- collect study data. Data were also extracted from tors in the subject matter of the project was crucial for ensuring the most relevant data was used in the research (Buhler & Kaiser-Derrick 2020).

The research team engaged in an iterative process of identifying variables of interest, developing a coding handbook, and collecting data by inputting it into a custom spreadsheet. The coding handbook contained agreed definitions of key variables, drawpertise. The SMLS investigators conducted a pilot on a sub-sample of client files to test whether they tical files. Findings from the pilot were presented and discussed in a project meeting. Learnings from this process were implemented as refinements to the coding guide and spreadsheet, which were then

applied to client files for the final study sample to CLASS for study cases. A summary of the variables is provided in Table 1 below. A number of additional variables were derived based on the case file analysis and CLASS variables.

Once the data collection was complete, the CLASS and client file datasets were merged and data cleaning and statistical analysis were performed. We used frequency counts and percenting on the staff consultations and research team exages to describe the characteristics of the clients and their cases, and chi-square and t-tests as well as logistic regression, as appropriate, to explore independently extracted the same data from iden- differences between variables of interest across sub-groups. Analyses were conducted using Stata SE software, Version 14 (StataCorp 2019), with significance set at $p \le 0.05$.

DATA SOURCE	VARIABLES
Case File Analysis	 Data of file open letter Data of close file letter Claimed underpayment amount Underapayment recovery amount Data of file open letter Data of close file letter Additional problem - General employment Additional problem - Dismissal Additional problem - Bullying Additional problem - Other
CLASS Data	 Problem type • Assistant type • File opening date Birth Date • Gender • Country of birth Disability status • Main language spoken at home Residency status • Education level completed Income group
Derived From Case File & CLASS Data	 Case year Client age at case start File opening date Case duration Any recovery Country of birth File closed

Table 1: Summary of variables

PART TWO

■ his part of the report presents the findings from our analysis. The analysis focused on employment entitlement matters with digital client files dealt with by SMLS where the first client contact was between 1 January 2019 and 31 December 2020. The data collection was undertaken in 2021 and completed in September 2021.

First we present the characteristics of this cohort of SMLS underpayment clients, before turning to the services provided and the nature of their claims.

2.1 CLIENT PROFILE

We identified 209 SMLS clients with employment underpayment problems whose first contact with the service was between 1 January 2019 and 31 December 2020. The demographic and other characteristics of these clients (excluding missing data) are presented in Table 2 below.

MATTER YEAR START	
2019	55%
2020	45%
GENDER	
Female	45%
Male	55%
AGE (AT FIRST APPOINTMENT)	
15-19	2%
20-29	30%
30-39	34%
40-49	13%
50-59	14%
60-69	7%
≥70	2%

Table 2 Client characteristics (n=209) Cont. next page



Table 2: Client characteristics (n=209)

ents (29 per cent) reported having no income, with another 11 per cent having income between \$1 and \$15,600 per year.

tics of new clients using services in Victorian CLCs. in our sample who reported no income (29.2 per

The mean age of underpayment clients at their In our sample, 18.2 per cent of clients were aged first contact with SMLS was 38 years (median 35 25 or less. This was statistically significantly higher years, range 15-72 years), with nearly two thirds of (p=0.01) than the proportion of services provided the clients aged 30 or more (65 per cent). There by Victorian CLCs in 2018-19 to clients of that age were slightly more male than female clients (55 per range (12.5 per cent) (Bellerose & Mulherin, 2020). cent versus 45 per cent). Nearly a third of the cli- Interestingly, the proportion of clients in our sample aged 50 or more (20.7 per cent) was significantly less (p=0.005) than the equivalent proportion of services provided to clients in that age range by Victorian CLCs in 2018-19 (29.6 per cent) (Belle-Useful context for this profile data is provided rose & Mulherin, 2020). In terms of income levels, by comparing it with the demographic characteris- there was a significantly greater proportion of clients

cent) than amongst new users of CLC services in Victoria in 2018-19 (11.5 per cent) (p < 0.001). There was however a greater proportion of services in the broader CLC profile provided to clients with low as opposed to no income than the proportion of low income clients in our cohort (58.2 per cent versus 31.2 per cent respectively; p < 0.001).

The clients in our sample had high levels of education: 44 per cent had a tertiary education (bachelor degree or above). Less than a quarter of the clients were in ongoing employment at the date of their first contact with SMLS, with employment having ceased or the subject of dispute for 77 per cent of the clients.

Table 3 presents the client profile in terms of language, citizenship and country of birth.

Clients in the cohort were from 38 different countries of birth, with nearly three quarters of clients (74 per cent) born outside Australia. Slightly more than half of the clients were Australian citizens or permanent residents (58 per cent). English was the main language spoken at home for 38 per cent of the clients, with Spanish (14 per cent) and Mandarin (14 per cent) the next most prevalent main languages. In comparison to the proportion of services provided to new clients whose main language was not English in Victorian CLCs in 2018-19 (15.6 per cent), there was a statistically significantly greater proportion of clients in our sample whose main language spoken at home was not English (62 per cent; p < 0.001).

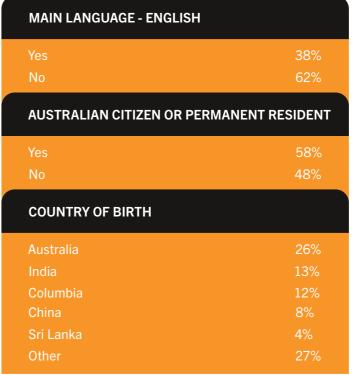


Table 3: Client language, citizenship and birth country (n=209)

² Calculation based on Bellerose & Mulherin (2020, p 126). CLASS categorises 'low income' as earnings between \$1 and \$599 per week (below \$31,200 per year) (Bellerose & Mulherin 2020). Bellerose and Mulherin include the missing data in the proportions they report (income data missing for 19.3 per cent of services): in our sample, income data were missing for 18.2 per cent of clients. For the purposes of comparison in the analysis above we revised the Bellerose and Mulherin data to include only services where the client's income level was known (omitting missing data).

2.2 SERVICE CHARACTERISTICS

he CLASS data indicated that 119 of the underpayment clients (52 per cent) were provided with 'advice only' service. Circumstances where assistance may not go beyond one-off advice include where clients do not qualify for further assistance (because of failure to satisfy the means test or the absence of relevant disadvantage); clients decline ongoing assistance (including where the client is in a position to self-advocate effectively and are satisfied with receiving advice and information to enable them to do so); a lawyer assesses the client's claim as lacking sufficient merit; ongoing assistance is not required (that is, the client's need is addressed in a single appointment); or SMLS does not otherwise have capacity to assist.

The CLASS data indicated that 119 of closed due to loss of contact with the client. We the underpayment clients (52 per cent) examined the odds of a file being closed in these were provided with 'advice only' service. circumstances based on client characteristics, mstances where assistance may not go using binary logistic regression.

We examined whether cases involving clients without Australian citizenship or permanent residency (PR) were more or less likely to be closed for loss of contact with the client than cases involving clients with Australian citizenship or PR. We found that the odds of file closure because contact was lost with the client were 4 times greater where the client did not have Australian citizenship or PR compared with cases where the client was an Australian citizen or held PR status (OR 3.96, 95% CI 1.26-12.49, p=0.019).

SERVICES	CLIENTS	FEMALE	MALE
Letter of demand	47 (59%)	46%	54%
Preparation of court docs	13 (17%)	50%	50%
On court record	11 (14%)	60%	40%
Attended ADR	5 (6%)	20%	20%
File closed because of lost contact	19 (24%)	58%	42%

Table 4 Service characteristics in closed files (n=80)

We explored the nature of the services provided to the underpayment clients for whom additional work beyond initial advice was performed, limiting this analysis to the closed files (n=80) (Table 4). A letter of demand was located on the client file in 47 cases (59 per cent of closed cases). Thirteen clients were assisted with the preparation of court documents (17 per cent of closed cases) and SMLS was on the court record as acting for a client in 11 cases (14 per cent of closed cases). There was no significant difference in the provision of these services to male and female clients.

We undertook a more detailed examination of the characteristics of cases where the file was

We also examined whether cases where a letter of demand was prepared were more or less likely to be closed for loss of contact with the client than cases where no letter of demand was prepared. We found that the odds of file closure because contact was lost with the client were 78 per cent lower where a letter of demand was on file compared with cases where there was no letter of demand (OR 0.22, 95% CI 0.07-0.67, p=0.007).

2.3 CLAIM CHARACTERISTICS

We explored the characteristics of clients' claims, including the presence of other legal problems and the amount of the alleged underpayment. We also investigated closed cases to explore whether any underpaid wages were recovered, and if so, the amount of the recovery relative to the client's alleged loss.

2.3.1 OTHER EMPLOYMENT-RELATED LEGAL PROBLEMS

e explored the characteristics of clients' claims, including the presence of other legal problems and the amount of the alleged underpayment. We also investigated closed cases to explore whether any underpaid wages were recovered, and if so, the amount of the recovery relative to the client's alleged loss.

In the case file review, we identified other legal problems that clients experienced and sought information and advice about in conjunction with their underpayment matter. These included: Social security debts

We undertook a more detailed examination of the profile of clients reporting dismissal-related legal problems. We found that:

- The odds of a client reporting a dismissal-related problem were 4.2 times greater for clients with Australian citizenship or permanent residency (PR) than those without Australian citizenship or PR (OR 4.23, 95% CI 2.03-8.80), p <0.001).
- The odds of a client reporting a dismissal-related problem were 2.5 times greater for clients whose

ADDITIONAL EMPLOYMENT LEGAL ISSUES	TOTAL	FEMALE	MALE
Other emloyment issues	59%	49%	51%
Dismissal	35%	55%	45%
Bullyng	11%	60%	40%
Discrimination	7%	64%	36%

Table 5: Presence of additional employment issues (n=209)

• Underpayment of superannuation

 Physical and sexual assaults and injuries in the workplace, and related personal injury compensation claims (workers' compensation and victims of crime compensation)

- Family law and family violence
- Employer allegations of worker misconduct and property damage
- Immigration
- Taxation: and

main language was English than those whose main language was not English (OR 2.52, 95% CI 1.27-5.01, p=0.009).

• The odds of a client reporting that they had experienced a dismissal-related problem were 2.4 times greater in 2020 than in 2019 (OR 2.4, 95% CI 1.12-5.17, p=0.03).

2.3.2 CLAIMS & RECOVERY

tude of clients' claims and recoveries are profile of cases where clients claimed they had presented in Table 6. We were able to ascertain details of the amount of the claimed underpayment for 106 clients (51 per cent of the sample). The average amount of wages clients claimed they had been underpaid was \$17,999 (median \$4,900), with more than half of clients reporting that the amount of the underpayment they sought to recover

ey findings from the analysis of the magni- we undertook a more detailed examination of the profile of cases where clients claimed they had been

- The odds of a client making a claim that they had been underpaid by \$5,000 or more rather than less than \$5,000 were 3 times greater in cases commenced in 2020 than in 2019 (OR 3.0, 95% CI 1.34-6.60, p=0.007).
 - The odds of a client making a claim that they

AMOUNT CLAIMED (MEAN, RANGE) (n=106)	\$17,999 (\$54-\$353,967)
\$50-\$999	17 (16%)
\$1000-\$1999	13 (12%)
\$2000-\$4999	23 (22%)
\$5000-\$9999	12 (13%)
\$10,000-\$19,999	19 (18%)
\$20,000 or more	20 (19%)
ANY RECOVERY OBTAINED IN CLOSED CASES (n=80)	17 (21%)
AMOUNT RECOVERD (MEAN, RANGE) (n=17)	\$5735 (\$103-\$23,975)
IF RECOVERY OCCURED, AMOUNT AS % OF CLAIM (MEAN, RANGE) (n=14)	72% (30% - 100%)

Table 6: Underpayment claims and recovery

was \$5,000 or less.

Seventeen clients recovered unpaid wages (21 per cent of clients in closed cases in the sample). Their average recovery was \$5,753 (median \$3,363, 7.69, p=0.004). range \$103 to \$23,975), and on average clients who recovered unpaid wages received 72 per cent of the amount they had alleged they were underpaid (range 30 per cent to 100 per cent).

Looking first at the cases where the magnitude of the claimed underpayment was known (n=109),

had been underpaid by \$5,000 or more rather than less than \$5,000 were 3.4 times greater for clients with Australian citizenship or PR than those without Australian citizenship or PR (OR 3.37, 95%CI 1.48-

We then investigated the likelihood of a client recovering an amount of underpaid wages in closed cases (n=80), based on a range of client characteristics.

We found that the odds of a client recovering

wages were 3.3 times greater for clients whose main language was English than those whose main language was not English (OR 3.25, 95% CI 1.00-10.52, p=0.049).

There was no statistically significant variation in the odds that a client achieved recovery of underpaid wages on the basis of their gender, claim year, residency status or income (nil versus some income), according to binary logistic regression analyses.

2.3.2 CASE DURATION

e also explored the duration of the closed cases (n=80) — that is, the time from the date the case was opened to the date of the close file letter. Amongst these cases, the mean duration was 5.1 months (median 3 months, range 0-29 months).

As would be expected, cases where a letter of demand or court documents were prepared were of considerably longer duration than those without those items. Cases with a letter of demand involved case durations 3.6 months longer than cases without a letter of demand (95% CI 1.31-5.95, p=0.003). Cases with court documents involved case durations 6.3 months longer than cases without court documents (95% CI 3.21-9.30, p < 0.001). Additionally. cases where the claimed underpayment was \$5,000 or more were 2.9 months longer than cases where the claimed underpayment was less than \$5,000 (95% CI 0.06-5.76, p=0.045).

Care must be taken in interpreting the case duration findings given the 'right censoring' of the data. This refers to the fact that some cases – particularly those commenced in 2020 – would likely have closed after our data collection concluded in September 2021, and we were unable to include those data in our study.

A T-test indicated that the difference between the average case time for closed cases commenced in 2019 (5 months) and 2020 (5.3 months) was not statistically significant (p=0.82). Nor was the differ-

ence between the proportion of cases commenced in 2019 that had concluded by the completion of the data collection (49 of 115) compared with the proportion of 2020 cases that concluded in that period (28 of 94) (Chi-square test, p=0.19), Nonetheless, a sizeable proportion of cases remained open at the point our data collection concluded, and the ultimate duration of these cases is unknown.

PART THREE

DISCUSSION & IMPLICATIONS

This part brings together the findings of the research, highlighting the key insights and locating them in the existing evidence base on underpayment recovery. It draws on this analysis to make recommendations for practice and service development, reform and future research.

3.1 KEY INSIGHTS

3.1.1 THE PROFILE OF UNDERPAYMENT CLIENTS RECEIVING LEGAL **ASSISTANCE**

ur research has provided important inclients who received legal help with new from a large CLC, starting in 2019 and 2020. In the payment matters.

profile is that the clients are clearly experiencing considerable financial disadvantage. Nearly a third had no income (29 per cent), and in total 62 per cent reported income below the 2020 full time annual minimum wage of \$39,000 (FWC, 2020). This is consistent with the eligibility criteria for access this is a cohort that can least afford being underpaid and encountering difficulty recovering their wages. The average amount of claimed underpayment at larly considerable in the context of the low levels of income of the client group. For those earning the minimum wage, \$4900 of unpaid wages represents more than 10 per cent of their annual income.

The average age of the underpayment clients formation in the form of a profile of the was 38 years (median 35 years), and only 18 per cent of the clients were aged 25 or less – fewer, civil employment underpayment recovery matters in fact, than were aged 50 years or more (21 per cent). In recent years, there has been a considerperiod 2019-20, SMLS engaged with 209 new cli- able focus on the extent of wage underpayment ents seeking assistance in relation to wage under- experienced by migrant workers and particularly international students (Farbenberg & Blum, 2018). In light of that research, our cohort is perhaps older Perhaps the most striking feature of our cohort's than might initially be expected. A number of factors might explain the age profile of the clients in our sample. Legal needs research has demonstrated that younger people (those aged 15 to 24) are less likely than those in other age groups to take action in response to a legal problem and to seek legal advice (Coumarelos et al, 2012). Recent analyses of to services in a CLC setting. Importantly, however, the approach of international students to the problem of underpayment have identified that workers experiencing underpayment may be reluctant to take legal action for a range of reasons, including \$17,999 (median \$4900) in our sample is particuthe high costs of action in view of the low chances of recovery (Farbenberg & Blum, 2018; Campbell, et al 2019). It is also possible that younger people might be seeking assistance from one of the specialist youth CLCs in Victoria rather than SMLS. Our

findings are reflective of the profile of people with underpayment problems who were provided with legal assistance at a single CLC, and not broader legal need in relation to underpayment problems. Still, it is possible that there are more older workers experiencing these problems than is commonly thought. Our analysis is not capable of addressing this question in depth and further investigation of this issue is warranted.

3.1.2 THE PROFILE OF CLIENTS' CLAIMS IS COMPLEX AND CHANGED OVER

ur analysis identified that clients with underpayment claims often experienced other related legal problems. Some of these were additional employment law problems (unfair dismissal and workplace bullying and discrimination, and underpayment of superannuation). Other prominent problems evident from the case file review included assault and injury, family law and family violence problems, and issues related to immigration, tax and social security. These findings are consistent with the clustering of legal needs found in the LAW Survey and other studies of justiciable problems (Coumarelos et al, 2012). Underpayment problems do not occur in isolation from a broader context of legal problems that workers experience.

Our analysis of the characteristics of clients' claims also revealed that there are important differences in the types of claims made by different groups of clients. In our sample, clients with Australian citizenship or PR were 3.4 times more likely to have underpayment claims involving larger amounts of unpaid money, and were 4.2 times more likely to have claims involving an unfair dismissal component, than those without Australian citizenship or PR. Additionally, our analysis of closed files identified that cases involving clients without Australian citizenship or PR were more likely to be closed by reason of loss of contact with the client.

These findings raise important but complex questions about the different profile of claims amongst clients. It is too simplistic an interpretation to suggest that Australian citizen and permanent resident clients are more likely to be experiencing larger underpayments and dismissal-related problems at work than other clients. Legal needs studies have suggested that the reported low prevalence of legal problems experienced by people with non-English main languages may be in part a product of the non-recognition of problems (Coumarelos et al, 2012). Research on the experience of wage underpayment consistently indicates there may be particular risks and vulnerabilities associated with migrant workers' experience of wage underpayment, including fear of reprisal, challenges documenting underpayments and low legal capability (SERC, 2022). Others suggest that the costs of taking action outweigh the likely benefits for these workers, leading to non-pursuit of remedies (Farbenblum & Berg, 2018).

Our findings indicate that these factors may flow through into the setting of legal services provided in a CLC setting, and shape the way legal help seeking is formulated – that is, whether dismissal claims are raised alongside underpayment claims, and the magnitude of claims that are brought. These findings may have utility in informing initial client interview practice and service delivery, given some clients may be reluctant to discuss additional legal dimensions of their problems. The question of whether there are systematic differences between the claims brought by different subsets of underpaid workers is a matter worthy of further exploration. Our findings provide support for calls for im-

migration law reform to address the visa-related vulnerabilities that contribute to migrant workers' reluctance to pursue claims, as well as the value of a 'one stop shop' approach where dismissal matters could be pursued alongside underpayment matters in a single forum (see SERC, 2022).

We also identified that the claims of clients first seen in 2019 (n=115) differed in important ways compared with those first seen in 2020 (n=94). There were significantly greater odds of claims commenced in 2020 involving larger sums of underpaid wages (3 times greater than 2019 new clients) and also an unfair dismissal dimension (2.4 times greater than 2019 new clients). One potential explanation for these differences include the impact of growing community awareness of the problem of wage underpayment contributing to larger claims being developed and brought. Additionally, the deteriorating economic and employment conditions created by the early stages of the COVID-19 pandemic may also have contributed to the greater prominence of dismissal claims attendant to wage underpayment, and loss of ongoing employment that might otherwise have prevented some clients pursuing underpaid wages. These impacts of the pandemic have been particularly borne by migrant workers, who are excluded from public welfare measures (Clibborn & Wright, 2020). The pandemic brought about a range of changes in the delivery of services in Victoria's community legal assistance sector, including clients presenting with a greater number of legal problems and related issues (Kutin et al, 2022). Our findings in relation to the underpayment clients seen at SMLS provide an illustration of this, given that they straddle the pre-pandemic and early pandemic stages.

In our sample, clients with Australian citizenship or PR were 3.4 times more likely to have underpayment claims involving larger amounts of unpaid money, and were 4.2 times more likely have claims involving an unfair dismissal component, than those without Australian citizenship or PR.

3.1.3 FEW CLIENTS RECOVERED UNDERPAID WAGES

few clients recovered unpaid wages: 21 per cent of the clients with closed cases (n=17) recovered money. Clients whose main language was English were 3.3 times more likely to recover wages than those whose main language was not English. There were no other client characteristics associated with a greater chance of recovering

Previous research has identified a complex range of reasons why underpaid employees might not pursue the wages they are lawfully owed. These reasons include fears of immigration consequences or losing work, concerns about the acquiescence of others or the employee's own culpability, lack of access to legal information, assistance and advice, and beliefs that a positive outcome is unlikely (Berg & Farbenblum, 2020). Many of these factors are unrelated to the legal strength of the underpaid worker's claim.

Our findings illustrate that even in the context of legal advice and assistance provided to a diverse range of clients in the setting of an established and experienced CLC, significant barriers to recovery persist. These findings are therefore best understood as a reflection of the difficulties of navigating recovery in the civil justice system, even with a lawyer. In practice, the civil justice system is often ineffective in facilitating the recovery of underpay-

ur analysis demonstrated that relatively ments, particularly when 'small' amounts of money are in dispute (Arup & Sutherland, 2009). The striking finding that non-English main language had such a bearing on the odds of recovery amongst the client cohort perhaps reflects the multiple ways in which language barriers can operate to impede access to justice, from amassing evidence to navigating legal advice and action and ultimately obtaining a remedy. Taken together, our findings suggest that small-scale and piecemeal modifications to civil procedures for recovery matters are unlikely to have a significant impact on underpaid workers' access to civil justice and unpaid wages.

3.1.4 ADMINISTRATIVE DATA CAN PROVIDE IMPORTANT INSIGHTS

ur research provides an example of the benefits of undertaking analyses involving administrative data in the CLC context. As McDonald et al have identified (2020), a number of Victorian CLCs are engaged in effective use of administrative data to shed light on the nature and impacts of legal problems and service delivery

This work is particularly important for informing current debates and reform efforts, and can provide much needed empirical insight into how the civil justice system is functioning. In our accompanying report on the process of our research, we have made a number of recommendations about how CLCs might go about undertaking this work and the kind of research ethics and data quality infrastructure needed to support it (Leoncio, Grant and Newnham, 2022; see also McDonald et al, 2020).

3.2 STUDY LIMITATIONS

n assessing the research, its findings and their interpretation, it is critical to understand the context for and limitations of our analysis. Our findings relate to the new underpayment clients in a single CLC over a two-year period, and are not generalisable to other CLC client cohorts.

OUR CONSULTATION WITH THE LEGAL PRACTITIONERS ON STAFF SUGGESTED THAT THERE MAY BE A LIMITED NUMBER OF INSTANCES WHERE A **CLIENT MIGHT BE ASSISTED WITH A DISMISSAL ISSUE** AND IT LATER CAME TO LIGHT THAT THE CLIENT HAD ALSO HAD A CLAIM FOR UNPAID WAGES. WHERE A MAT-TER CHANGES PROBLEM TYPE (OR DEVELOPS AN ADDI-TIONAL PROBLEM TYPE) IN THE COURSE OF THE SER-VICES BEING PROVIDED TO THE CLIENT. WE CANNOT BE SURE THAT LAWYERS HAVE A CONSISTENT PRACTICE OF RECORDING BOTH MATTER TYPES IN CLASS.

As we documented in our related report on the research process in this project (Leoncio, Grant & Newnham, 2022), there are limitations associated with the quality of the administrative data we have used. The quality, accuracy and completeness of sible for data entry, and this affects the reliability of the findings and the associated interpretation (McDonald et al, 2020; Bellerose & Mulherin, 2020). Though we implemented a range of data quality promotion measures in our use of the CLASS data and our file review process, we cannot exclude the possibility of errors. It is possible that we have not identified all relevant client matters that would be in scope for our sample. Our consultation with the legal practitioners on staff suggested that there may be a limited number of instances where a client might be assisted with a dismissal issue and it later came to light that the client had also had a claim for unpaid wages. Where a matter changes problem type (or develops an additional problem type) in the course of the services being provided to the client, we cannot be sure that lawyers have a

consistent practice of recording both matter types in CLASS. Additionally, where a client is assisted with two types of legal problems (such as a dismissal claim and an underpayment claim), negotiations commonly lead to a global settlement sum to cover both matters, so it may be challenging to determine what proportion of a settlement is attributable to the underpayment claim.

Another critical consideration is the limited nature of the insight achievable with the data available for the study and the associated need for caution in its interpretation. The scope of the research did not extend to assessing the merits of clients' claims nor their prospects of success. Additionally, while we have presented data on the small proportion of underpayment clients who recovered wages, this is only one of the outcomes the legal assistance provided by a legal service generates, and it is also not driven only by the service a client is provided with. In isolation, the administrative data we explored is unable to uncover the underlying reasons for clients not recovering payments. Clients may elect, for example, to discontinue their pursuit of a legal remedy. Clients may opt not to pursue their claims through court proceedings due to concerns with its impact the CLASS data relies on the work of staff respon- on their visa or ongoing employment. There may be evidentiary difficulties with proving a claim given that clients may present with poor employment records or insufficient information about the identity of their employer. Some clients may make the assessment that the cost, time and energy involved in litigation exceeds the value of their claim.

> Most significantly, the research does not capture the non-monetary benefits clients may have gained from receiving legal assistance from SMLS. Overreliance on an outcome like the amount of money recovered disregards important dimensions of legal services in CLC settings that cannot be easily quantified (Butler, 2022; Curran & Crockett, 2013). Less easily measured but nonetheless important benefits of services provided to underpayment clients include:

- . Contributions to the client's ability to make informed choices for their matter;
- Provision of legal education about such matters as the need to maintain records associated with employment, and entitlement to wages and superannuation:
- Impacts on client legal capability, understanding of or confidence in the justice system;
- Encouragement for clients to engage in helpseeking behaviour and to seek help early where problems arise; and
- Social, psychological and wellbeing-related benefits for clients associated with having an advocate assist them with navigating the system and advancing their interests.

Alternative research designs and data would be required to explore these impacts and outcomes for underpayment clients. For example, establishing routine or standard approaches to follow up clients after their receipt of legal assistance would enable us to learn more about outcomes clients experience from their perspective. Such information would also contribute to the development of an evidence base about what services are most effective for different types of legal matters and client cohorts.

The scope of the research did not extend to assessing the merits of clients' claims nor their prospects of success.

PART FOUR

CONCLUSION

The existing research on wage recovery has tended to focus on reasons for employee inaction in the face of underpayment legal problems, and recommended modification of court rules and claims processes as means to improve access to civil justice for workers. Our research indicates that workers who are able to access legal assistance are a cohort with high levels of cultural and linguistic diversity experiencing considerable financial disadvantage.

ur research investigated the profile of employment underpayment matters dealt with by SMLS where the clients were first seen between 1 January 2019 and 31 December 2020. We demonstrated the feasibility of developing a linked dataset combining CLASS records with information systematically extracted from case files. Using this approach, we were able to generate new insight into the clients seeking to use the civil justice system to recover wages with legal assistance, the nature of the claims being made and the outcomes achieved in these matters. Taken together, our findings confirm that civil justice for underpaid employees remains highly inaccessible, even with legal assistance.

The existing research on wage recovery has tended to focus on reasons for employee inaction in the face of underpayment legal problems, and recommended modification of court rules and claims processes as means to improve access to civil justice for workers. Our research indicates that workers who are able to access legal assistance are a cohort with high levels of cultural and linguistic diversity experiencing considerable financial disadvantage. They are typically seeking to recover small amounts, and are rarely successful. They are also experiencing a range of additional legal problems. The civil justice system is falling far short of providing these workers with the justice they are entitled to.

These findings suggest that to improve access to justice and the prospects of wage recovery, far more than small-scale reform of civil procedure is required. More radical interventions, such as the establishment of a specialist wage recovery forum with provision for group complaints and resourcing legal assistance and representation, may be stronger candidates for effective change (Berg & Farbenblum, 2020).

Additionally, where procedural improvements are implemented, it is crucial to evaluate whether they have the desired effect on improving access to justice for underpaid workers. The 'fast track' model introduced in the Industrial List of the Magistrates' Court of Victoria in April 2022 is one such example. Who uses this process, whether it achieves different or better results than the previous arrangements and what the experience is like for worker claimants are all questions worthy of empirical investigation. This kind of inquiry would be best pursued by the relevant courts, and requires appropriate justice data infrastructure (McDonald et al, 2021; Byrom, 2020).

Many CLCs are actively engaged in the use of administrative data to inform research and analysis on service delivery and access to justice (McDonald et al, 2020). There remains considerable scope to do more, however. In the course of our research we identified a range of aspects of CLC data and as-

sociated ethics infrastructure that require improvement for this opportunity to be maximised (Leoncio, Grant & Newnham, 2022). Enhanced data quality will boost the prospects for future work using CLASS data (McDonald et al. 2020). We note, for example, that we originally intended that our project would explore the experience of independent contractors seeking to recover amounts they had not been paid for services rendered, an issue of increasing importance in light of the growth of the gig economy and on-demand workforce. Unfortunately, our consultations revealed that the relevant data were insufficiently reliable on the classification of these matters for us to pursue this analysis. Other aspects of the data, such as the binary nature of the way gender data are collected, should also be reviewed for their impact on future research exploring the experiences of different cohorts of clients in CLC contexts, consistent with practices in other organisations (see McDonald et al, 2020).

REFERENCES

Arup, C., & Sutherland, C. (2009). The recovery of Legal Education Foundation. wages: legal services and access to justice. Monash University Law Review, 35(1), 97-117.

Balmer, N.J., Pleasence, P., Hagland, T., & McRae, C. (2019). Law...What is it Good For? How People see the Law, Lawyers and Courts in Australia. Melbourne: Victoria Law Foundation.

Bargon, S., & Featherstone, R. (2019). Submission: Redfern Legal Centre Submission to the Attorney-General on improving protections of employees' wages and entitlements: strengthening penalties for non-compliance. Redfern: Redfern Legal Centre. racy, 42(2), 336-354. gal Centres National Picture 2018-19. Sydney: Law and Justice Foundation of New South Wales.

Berg, L. & Farbenblum, B. (2020). Submission to inquiry into the unlawful underpayment of employ- Clibborn, S., & Wright, C. F. (2018). Employer theft ees' remuneration.

Berg, L., & Farbenblum, B. (2017). Wage theft in Australia: Findings of the national temporary migrant work survey.

Berg, L., & Farbenblum, B. (2018). Remedies for migrant worker exploitation in Australia: Lessons from the 7-eleven wage repayment program. Melbourne University Law Review, 41(3), 1035-1084.

rights violations in practice: The example of temporary skilled visas in Australia. Journal of Industrial Relations, 61(2), 277-301.

Broadhurst, K., Cusworth, L., Harwin, J., Alrouh, B., Bedston, S., Trinder, L., Jones, K., Ford, D., & Griffiths, L. (2021). Scaling up research on family justice using large-scale administrative data: an invitation to the socio-legal community. Journal of Social Welfare and Family Law, 43(3), 237-255.

Buhler, S., & Kaiser-Derrick, C. (2020). Home, Precarious Home: A Year of Housing Law Advocacy at a Saskatoon Legal Clinic. Journal of Law & Social Policy, 32, 45-66.

Butler, K. (2022). Legal Assistance Services Outcomes Framework - A Rapid Scoping Review. Syd- Fair Work Ombudsman. (2020). Compliance and ney. The Law and Justice Foundation of NSW.

Byrom, N. (2019). Digital Justice: HMCTS data strategy and delivering access to justice. London: The

Campbell, I., Tranfaglia, M. A., Tham, J. C., & Boese, M. (2019). Precarious work and the reluctance to complain: Italian temporary migrant workers in Australia. Labour & Industry, 29(1), 98-117.

Chaudhuri, U., & Boucher, A. (2021). The Future of Enforcement for Migrant Workers in Australia. Sydney: Sydney Policy Lab, University of Sydney.

Clibborn, S. (2021). Multiple frames of reference: Why international student workers in Australia tolerate underpayment. Economic and Industrial Democ-

Bellerose, D., & Mulherin, G. (2020). Community Le-Clibborn, S., & Wright, C. F. (2020). COVID-19 and the policy-induced vulnerabilities of temporary migrant workers in Australia. Journal of Australian Political Economy, 85, 62-70.

> of temporary migrant workers' wages in Australia: Why has the state failed to act? The Economic and Labour Relations Review, 29(2), 207-227.

> Coumarelos, C., Macourt, D., People, J., McDonald, H. M., Wei, Z., Iriana, R., & Ramsey, S. (2012). Legal Australia Wide Survey: Legal need in Australia. Sydney, New South Wales: Law and Justice Foundation of New South Wales.

Boucher, A. (2019). Measuring migrant worker Court Services Victoria. (2022). CSV 2022-23 Budget Estimates general questionnaire response (4 May 2022). Available at https://www.parliament.vic. gov.au/paec/article/4879.

> Curran, L. & Crockett, A. (2013). Measuring legal services: a practical methodology for measuring the quality and outcomes of legal assistance services. University of Tasmania Law Review, 32(1), 70-95. Fair Work Commission. (2020). Annual Wage Review 2019-20 (Order). Melbourne: Fair Work Commission. Fair Work Ombudsman. (2020). A Report of the Fair Work Ombudsman's Inquiry into 7-Eleven: Identifying and Addressing the Drivers of Non-Compliance in the 7-Eleven Network. Melbourne: Fair Work Om-

Enforcement Policy. Melbourne: Fair Work Ombuds-

budsman.

Fair Work Ombudsman and Registered Organisa-

tity Annual Report 2020-21. Melbourne: Fair Work Ombudsman.

Farbenblum, B., & Berg, L. (2021). Migrant Workers' Access to Justice for Wage Theft: A Global Study of Promising Initiatives. Migrant Justice Institute.

Farbenblum, B., & Berg, L. (2017). Migrant workers' access to remedy for exploitation in Australia: the role of the national Fair Work Ombudsman. Australian Journal of Human Rights, 23(3), 310-331.

Farbenblum, B., & Berg, L. (2018). Wage Theft in Silence: Why migrant workers do not recover their unpaid wages in Australia. UNSW Law Research Paper, (19-1). Available from http://dx.doi.org/10.2139/ ssrn.3289002.

torian community legal sector outcomes measurement framework. Melbourne: Federation of Community Legal Centres.

Forell, S. & Mirrlees-Black, C. (2016). Data insights in civil justice: NSW Local Court. Sydney, New South Wales: Law and Justice Foundation of New South

Gilles, S. G. (2006). The Judgment-Proof Society. Washington and Lee Law Review 63(2) 603-715. Green, L. L. (2019). Wage Theft in Lawless Courts. California Law Review 107(4), 1303-1344.

James, N. (2020). Report of the inquiry into the Vic- College Station, Texas: StataCorp. torian on-demand workforce. Melbourne: Victorian Government.

Kutin, J. J., McDonald, H. M., Hagland, T., Kennedy, Law (6th ed). The Federation Press. C., & Balmer, N. J. (2022). Working in community legal centres in Victoria. Results from the Community Legal Centres Workforce Project: COVID-19 experiences and lessons. Melbourne, Australia: Victoria Law Foundation.

Law Reform Commission. (1987). Debt Recovery and Insolvency (Report No. 36). Canberra: Australian Government Publishing Service.

Legal Affairs Committee, Legislative Assembly of New South Wales. (2014). Debt Recovery in New South Wales (Report No 2/55). Sydney: Parliament of New South Wales.

tions Commission Entity. (2021). Fair Work Ombuds- Leoncio, K., Grant, G., & Newnham, A. (2022). Getman and Registered Organisation Commission En- ting ready for research using administrative data: Insights for Community Legal Centres. Melbourne: South-East Monash Legal Service.

> Magistrates' Court of Victoria. (2020). Annual Report: 2019-20. Melbourne: Magistrates' Court of Victoria.

> Magistrates' Court of Victoria. (2022). Practice Direction No 4 of 2022 – Procedure in the Industrial Division (Civil Jurisdiction). Melbourne: Magistrates' Court of Victoria.

> McDonald, H.M., Kennedy, C.L., Hagland, T. & Haultain, L. (2021). Smarter Data: The use and utility of administrative data in Victorian courts and tribunals. Melbourne: Victoria Law Foundation.

McDonald, H.M., McRae, C., Balmer, N.J., Hagland, Federation of Community Legal Centres (2017). Vic- T., & Kennedy, C. (2020). Apples, oranges and lemons: The use and utility of administrative data in the Victorian legal assistance sector. Melbourne: Victoria Law Foundation.

> McLennan, D. (2018). Data quality issues in administrative data. Administrative Data Research Network.

> Senate Economics References Committee. (2022). Systemic, sustained and shameful: unlawful underpayment of employees' remuneration. Canberra: Commonwealth of Australia.

> StataCorp LLC. (2019). Stata/SE 16.1 for Windows.

Stewart, A., Forsyth, A., Irving, M., Johnstone, R., & McCrystal, S. 2016. Creighton and Stewart's Labour

SOUTH-EAST MONASH LEGAL SERVICE INC. E: INFO@SMLS.COM.AU P: (03) 9545 7400 | (03) 9038 8002 W: SMLS.COM.AU